
DRIP TRAY


MICRO MATIC

SURFACE MOUNT SERIES WITH CUTOUT 8 1/2" X 24"

- Designed specifically for Metropolis T draft towers
- Add European style while creating dispense excitement
- Condition the glass before pouring invert glass, push down on sprayer for cold water rinsing
- Robust 18 gauge stainless steel construction



DP-MET-T-24GR-Z Stainless Steel



DP-MET-T-PVD-24GR-Z PVD Brass / Stainless Steel



www.micromatic.com • 1 (866) 327-4159

SURFACE MOUNT SERIES DRIP TRAY

Location: _

Specifications

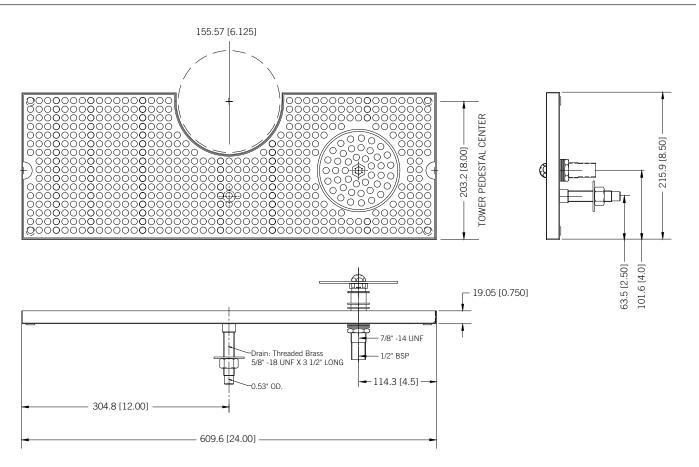


Part No.	Dimensions	Finish	Shipping Weight
DP-MET-T-24GR-Z	8 1/2"W x 24"L x 3/4"H	Stainless Steel	TBD
			TBD
DP-MET-T-PVD-24GR-Z	8 1/2"W x 24"L x 3/4"H	PVD Brass / Stainless Steel	TBD
			TBD

Rinser Water Inlet Installation

- Always check local plumbing codes first
- Install in-line water regulator set at 15 PSI from the street water supply (no greater, perfect operating pressure)
- Install in-line one way check valve from the street water supply (prevents pressure drop which can cause leaking)
- Install in-line shut off for the rinser system from the street water supply (this must be turned off nightly)
- If teed into soda system make sure system can handle the increased water demand. Have plumber install a 45° 1/2" O.D. barb for the drains if line is not hard plumbed into the system
- Install a shut off for the rinser water supply if line is not hard plumbed into the system

Dimensions





West

19791 Bahama St. Northridge, CA 91324 Tel. (818) 701-9765 Fax. (818) 701-9844

Central

10726 North Second St. Machesney Park, IL 61115 Tel. (815) 968-7557 Fax. (815) 968-0363

Southeast

2386 Simon Ct. Brooksville, FL 34604 Tel. (352) 799-6331 Fax. (352) 796-2429

Northeast

4601 Saucon Creek Rd. Center Valley, PA 18034 Tel. (610) 625-4464 Fax. (610) 625-4466